Ashtanga Immersion



Teacher Training

Ashtanga Yoga versus Ashtanga Vinyasa Yoga

There is a distinction between "Ashtanga Yoga" (the eight limb path as defined by Patanjali in the Yoga Sutras) and "Ashtanga Vinyasa Yoga" (the asana system defined in the modern day by Sri K. Pattabhi Jois, handed down from Sri T. Krishnamacharya). The "history" of ashtanga yoga, the eight limb path is thousands and thousands of years old. Patanjali codefied this system in the Yoga Sutras and Vyasa helped us interpret Patanjali's writings with his commentaries that are now considered a part of the yoga sutras.

The ashtanga vinyasa yoga system has undergone many changes and modifications across generations. The teachings were traditionally handed down from guru to disciple and made to fit the needs of the student. BKS Ivengar and Sri. K. Pattabhi Jois and Indra Devi all received direct instruction from Sri. T. Krishnamacharya, but because of their individuals needs as students, the systems they teach appear different. They each teach as they were taught.

Ashtanga Vinyasa Yoga Overview

The Ashtanga Yoga practice consists of the Primary, Intermediate and Advanced Series of postures. Each series begins with Surya Namaskara (Sun Salutations) and continues with a set of standing postures. The student then continues with the set of postures unique to one series (primary, intermediate, advanced) based on their current practice. The practice is completed with back bending and the finishing sequence. The finishing sequence includes shoulder stand, headstand and lotus. It takes several years of daily practice to integrate the postures and practice of each series. The series are practiced sequentially, starting with the Primary Series.

The Primary series of Ashtanga Vinyasa Yoga is known as "Yoga Chikitsa" or "Yoga Therapy". Is it a healing sequence of poses known for their cleansing and toning of the Kanda of the body, the lower back, sacrum, hips, waist and solar plexus area. The Primary Series consists predominantly of forward bends and hip openers. The sequence of poses is always the same, with most postures held for 5 or more breaths. Vinyasas between postures are used to maintain heat in the body, build strength in the practitioner and to clear the nervous system of the previous posture, preparing for the next posture in the sequence. The emphasis is placed on a steady breathing pattern with an audible breath. The idea being that focusing inward on the breath makes use of the outer senses impossible, thereby transporting the mind of the practitioner into a state of Pratyhara (sense withdrawal). The practitioner is encouraged to memorize the sequence over time so that more focus can be placed on breath, bandhas and drishtis and less on what comes next - thereby making the practice gradually deeper and deeper.

The Intermediate Series is referred to as Nadi Shodhana, or the cleansing of the Nadies. Nadies are the subtle energy channels, which underlie the physical form. The postures of the Intermediate series include a series of back bends as well as arm balances and inversions. The Intermediate series is energizing and deeply purifying.

After many years of practicing the Primary and Intermediate Series, the postures of these series are integrated deeply into the body. The body becomes light and strong. An even muscle tone is developed throughout the body and the organs are strengthened and purified. Once the practice of these two series is mastered then the practice of the Advanced Series of postures is begun. The Advanced Series is referred to as Sthira Bhaga or the stabilizing of radiance.

The Most Fundamental Pranayama in Yoga

Refine your Sun Salutations and Alignment (Tips for Deeper Strength; How to Save your Shoulder Joints)

Ashtanga "Jump Throughs" (Jump Forward, Jump Back, Jump Through, Use of Smaller Muscle Groups)

Ashtanga ~ The Original Yoga Sequence that Inspires Today's Power Yoga and Vinyasa Yoga

Bandhas (part of the inner body) in Ashtanga Yoga

When attention is drawn away from the core to the surface of the body, it becomes more challenging to concentrate and engage the bandhas.

- Outer body Muscles we use to initiate movement.
- Inner body Muscles close to the core of the body that engage to prepare for movement before movement actually occurs. They engage at the thought of movement.

Bandhas are locks that help you accumulate and then direct prana appropriately. They are conscious actions deep within the core of the body that help support the outer body. They can even be viewed as types of Marma Therapy for the doshas. The three main bandhas are:

- Jalandhara Bandha "net or web" This bandha regulates the flow of blood and prana to the glands in the neck and the brain for protection of those areas. Just as a net full of live fish holds in nearly all of the fish.... Prana also is held within the "net" of this bandha. The chin is placed within the notch at the base of the throat. This position of the neck can be mastered during sarvangasana (shoulderstand). It is not frequently used during asana practice, though it occurs naturally in postures like shoulderstand (sarvangasana), plow (halasana) and embryo pose (pindasana). It is used extensively during pranayama. This bandha helps stimulate marmas in both the front and back of the neck and is used to pacify the guna of rajas and to balance kapha dosha.
- Uddiyana Bandha "flying up" (Not to be confused with "uddiyana" as in kappalabhati breath or as it is used during asana.) This bandha forces prana to fly up through the sushumna nadi (spinal column) which is the main channel for energy within the nervous system. As prana moves up with energy of mula bandha and uddiyana bandha together, it reaches the heart chakra and stimulates greater spiritual awareness, philosophical attitudes and a higher life pattern. It is only to be performed during kumbhaka (retention of breath during pranayama) following rechaka (emptying of the lungs). That is....it should be performed only after full exhalation and released before the next inhalation. The muscles of the abdomen/diaphragm are pulled up and in and then held against the spine along with the internal organs. This bandha helps regulate Pitta dosha and keeps agni healthy.
- Mula Bandha "root or source" This bandha forces up apana vayu (vital air that controls functions of elimination and birth) to unite with prana vayu (vital air which pervades the body) which has its seat in the chest (on the right side of the heart muscle); this increases feelings of love and compassion in the practitioner. Mula bandha also prevents prana vayu from simply descending and becoming scattered. The regular practice of mula bandha helps dissipate heavy emotionality and cravings and helps increase memory capacity because it settles the mind. A scattered mind scatters prana. This bandha should be practiced during the following asanas when possible: tadasana (mountain), sirsasana (headstand), sarvangasana (shoulderstand), urdhva dhanurasana (upward facing wheel), ustrasana (camel), and paschimottanasana (forward fold). It is later practiced during kumbhaka (breath retention). In its most basic form, it is like practicing the kegel technique for women (but more subtle) and like the lifting of the perineum for men. With practice it becomes possible to hold this bandha for the duration of an asana practice. This bandha balances Vata dosha.

The practice of bandhas helps transform one's inner view from bhoga to bhakti. It takes ones focus from worldly pleasures (bhoga) to devotion and adoration of the divine (bhakti).

What is "bhoga yoga" vs. "yoga yoga" in the current climate of yoga practice.

Breath

The breath (Ujjayi or victorious breath) is the heart of the Ashtanga discipline and links asana to asana in a precise order. By synchronizing movement with breathing and practicing Mula and Uddiyana Bandhas (locks), an intense internal heat or fire (agni) is produced.

Drishti

"It is good to have an end to journey toward; but it is the journey that matters in the end." -Ursula K. LeGuin

Drishti refers to your gazing point. In Ashtanga, each posture has a drishti that helps you fix your gaze on something, focus and increase concentration. Drishti is more than just looking at something. When you gaze you let go of a tight focal point. You are looking without seeing the focal point itself; you are fixing your eyes in order to turn you attention more deeply inward. You thereby shift into a new dimension that includes more than the physical body. Drishti is a practice of dharana (concentration). It is one of the means for gathering prana into the body. Where you place your drishti can also influence the flow of prana through the marmas, especially when you either turn the head and/or the eyes. The nine traditional points of drishti in Ashtanga yoga include the nose (or beyond the nose), naval, third eye, hands, thumbs, toes, sky, far right and far left. http://www.ashtanga-vinyasa-yoga.co.uk/Drishti.html

> "Anyone who has practiced in front of a mirror may have noticed how looking into it (the mirror) draws awareness away from the core toward the surface (of the body). Exactly this happens to the flow of prana..... it is preferable to develop proprioceptive awareness - awareness that does not depend on visual cues." -Gregor Maehle

Withdrawal

Withdrawal or Pratyhara is the limb of yoga wherein the senses are brought under control and the practitioner undergoes deep self-examination. Desikachar says, "What is meant by pratyhara is that I create a situation in which my mind is so absorbed in something that the senses no longer respond to other objects." Pratyhara can be a means for controlling physical discomfort by directing the attention elsewhere, like to the breath or to an intention or a mantra.

"Gateway Poses" of Ashtanga

- Gateway poses can be used to measure progress
- Each posture in the series is a gateway to the next one. Students must be able to do previous postures in the series before attempting more difficult asanas.
- Certain poses within the first series are also considered gateways to progress towards the second series including Parsvokonasana (revolved side angle with a prayer twist, back foot must be flat and hand placed on floor outside of front foot), Kurmasanas (Tortoise Pose), Jahu Sirsasana (Head-to-Knee Forward Bend on toes with heal pressing into groin)
- Confidence in gateway poses indicates an ability to progress to the intermediate series.

Approximating Postures Rather than Modifying Postures

Approximating rather than modifying postures can allow for more rapid advancement

How Outer Practices Influence and Deepen Internal Practices

Ashtanga Yoga Introduction

Counting in Sanskrit

SURYA NAMASCARA A

1 ekam inhale	6 sat exhale
2 dve exhale	7 sapta inhale
3 trini inhale	8 astau exhale
4 catvari exhale	9 nava inhale
5 pance inhale	Samasthitih

SURYA NAMASCARA B

1 ekam inhale	10 dasa exhale
2 dve exhale	11 ekadasa inhale
3 trini inhale	12 dvadasa exhale
4 catvari exhale	13 trayodasa inhale
5 panca inhale	14 caturdasa exhale
6 sat exhale	15 pancadasa inhale
7 sapta inhale	16 sodasa exhale
8 astau exhale	17 saptadasa inhale
9 nava inhale	Samasthitih

Flowing with Breath

SURYA NAMASCARA A (Repeat 5 Times)

1 Tadasana or Arms to the Sky (inhale)	6 Adho Mukha Svanasana or Downdog (exhale)
2 Uttanasana or Forward Fold (exhale)	7 Jump forward to Half Lift (inhale)
3 Ardha Uttanasana or Halfway Lift (inhale)	8 Uttanasana or Forward Fold (exhale)
4 Chaturanga Dandasana / Low Plank (exhale)	9 Tadasana, Arms to Sky (inhale)
5 Urdhva Mukha Svanasana or Updog (inhale)	Samasthitih (exhale)

SURYA NAMASCARA B (Repeat 5 Times)

1 Utkatasana or Chair (inhale)	10 Mukha Svanasana or Downdog (exhale)
2 Uttanasana or Forward Fold (exhale)	11 Virabhadrasana I or Warrior I Lt Side (inhale)
3 Ardha Uttanasana or Halfway Lift (inhale)	12 Chaturanga Dandasana / Low Plank (exhale)
4 Chaturanga Dandasana / Low Plank (exhale)	13 Urdhva Mukha Svanasana or Updog (inhale)
5 Urdhva Mukha Svanasana or Updog (inhale)	14 Adho Mukha Svanasana or Downdog (exhale)

- 6 Adho Mukha Svanasana or Downdog (exhale) 15 Ardha Uttanasana or Halfway Lift (inhale)
- 7 Virabhadrasana I or Warrior I Rt Side (inhale) 16 Uttanasana or Forward Fold (exhale)
- 8 Chaturanga Dandasana / Low Plank (exhale) 17 Utkatasana or Chair (inhale)
- 9 Urdhva Mukha Svanasana or Updog (inhale) Samasthitih

DRISHTIS BANDHAS

Mulabandha Nose nasagrai broomadhva Uddivana Bandha Third Eve Naval nabi chakra Jalandhara Bandha

Hand Hastagrai Toes Padhayoragrai Side parsva drishti angusta ma dyai Thumbs

urdhva drishti or antara drishti **Upward**

EIGHT LIMBS = ASHTANGA

- 1. Yama moral restraints (how to behave in society) outer
- 2. Niyama the personal disciplines (your private practices) outer
- 3. Asana physical postures outer
- 4. Pranayama controlling the breath outer
- 5. Pratyahara Sense withdrawal * outer
- 6. Dharana intense focus, concentration inner
- 7. Dhyana meditation inner
- 8. Samadhi Bliss, Joy, Peace inner

Krishnamacharya (the guru of Sri Krishna Pattabhi Jois, BKS Iyengar and Indra Devi) developed the Ashtanga Yoga series when he was called upon to teach young teenage boys. The physical yoga series was developed to keep them busy, focused and to develop strength and stamina. Keep this in mind if you ever feel overwhelmed by the nature of the postures. Progress comes with regular practice. It is primarily for the purification of the "Kanda" (means "bulbous root") of the body. The Kanda is the source and meeting place of the nadis; located 3 fingers distance below navel (below Manipura Chakra) and above pelvic floor.

Ashtanga is like the classical ballet of yoga while Western "Vinyasa" and "Power Yoga" are the free-form, modern dance of yoga. Ashtanga Yoga is Vinyasa yoga – it is the marriage of breath and movement. Each asana is linked with the next via breath and movement.

Primary Series of Ashtanga works, balances and purifies the qualities of the first and second chakras and develops qualities of the 3rd chakra. It is called "yoga chikitsa" or "yoga therapy". Primary series is all about forward folds that become progressively deeper - hip openings and low back openings. The postures balance the seat of emotions - to either gain more control over emotions or to better free up emotions.....depending upon the needs of the practitioner.

Intermediate series of Ashtanga focuses on backbends, back strengtheners and heart openers, going progressively deeper. It is called "nerve cleansing" because it cleanses the spine, the nerve center of the physical and energetic body. Intermediate series works with/after development of the foundation of primary series and moves prana further up, cleansing and purifying the qualities of the third and fourth chakras.

Page 6 www.yogaclub.us

Ashtanga requires you to work in the present. You must count your own breaths. You must be able to follow the prescribed sequence - if your mind wanders, you will become lost. Because each movement has a prescribed breath, there is no time for fussy adjustments to your practice. You must go directly into the posture and breath in that posture, wherever it takes you. The physical depth of each posture is not as important (in the beginning) as the breath and the continuous flow of the practice – the vinyasa!

You get into the pose, stay in the pose, breathe and allow prana to do the work for you. You will see results in your practice quickly, if your practice is regular. Improvement is very noticeable because the sequence never changes, the asanas never change - YOU change.

8 Limbed Path Story:

- Couple: Yogis Prison tower represents conditioned existence silken thread purifying the body through asana
- Strong thread represents Pranayama, breath extension
- Cord: meditation
- Rope: samadhi, pure state of being
- Once the rope is held, freedom from conditioned existence is possible.

Y-S 2.30 Yama Niyama Asana Pranayama Pratyahara Dharana Dhyana Samadhayah Astau Angani

These 7 aspects are self restraint, universal laws, posture, regulation of breath, control and restraint of the senses, concentration and meditation. With these practices comes the 8th aspect of yoga. This is a state of being absolutely absorbed in the source of life.

1. Yama: Self Restraints, Ethics:

- Ahimsa non violence
 - To avoid all forms of violence or injury to self and others. Be aware and gentle in your actions, speech and thought. Violence comes from fear, anger, ignorance and selfishness.
 - o **Practice**: compassion, kindness, consideration, love, understanding, patience, self-
 - o **Fruits**: In the presence of one established in non-violence all hostilities cease

Satya - Truthfulness

- o To refrain from all forms of dishonest and deception. Be truthful in actions, speech and thought.
- o **Practice**: Loving communication, giving constructive feedback, forgiveness, nonjudgment, own your own feelings, let go of masks.
- o **Fruits**: When established in truth, things come automatically because all that you say is true.

Asteya - Non – stealing

o To not take what is not yours. Also included is not taking advantage of those that confide in us.

- o **Practice**: Using objects the right way, cultivate a sense of completeness/contentment, let go of cravings, self sufficiency.
- o **Fruits**: When established in non-stealing, all wealth comes.

Brahmacharya - Conservation of energy

- o To be conscious and responsible in the use of energy in all its forms; responsible behavior while moving toward truth.
- o **Practice**: Not repression but management oand balance of cravings including sensual cravings. Develop relationships that strengthen our understanding of truth.
- o **Fruits**: When energy is properly managed and directed, vigor, energy and courage come; become free from the fear of death

Aparighraha - Non-Hoarding/Non-possessiveness

- o To not act on the impulse to be greedy
- o **Practice**: Only take what is necessary, non-attachment to objects, possessions, relationships
- o Fruits: When acting without possessiveness, you learn the purpose of why you were born.
- 2. Niyama: Moral observances, attitude toward self, personal integrity: to keep the mind from being stained once purified. This purification is not puritanism. "Stainability" is the propensity of the body / mind to take on conditioning or imprint from the environment.
- Soucha Cleanliness, purification
 - o To practice purity in thought and deed
 - o Cultivate: Even steady action, thought and speech; balanced discernment and discrimination not judgment.
 - o Fruit: Physical non-attachment to self and others. Mental purity brings cheerfulness and vision of the self.

Santosha – Contentment

- o To be content with yourself, your life as it is.
- o Cultivate: Gratitude and joyfulness, remain calm in success and failure. The state of being does not depend on any external status.
- o **Fruit**: Supreme Joy

Tapas - Austerity/Zeal

- o Be willing to do what is necessary to reach a goal with discipline.
- o **Cultivate**: Determination to pursue a daily practice, enthusiasm for the spiritual path. (abhyasa) Joy in your outer practice leads to inner discipline.
- o **Fruit**: Body and organs become healthy and perfect

Svadyaya - Self Study

- o To study your own self and wise teachings
- o **Cultivate**: Reflection, meditation, desire to know the truth, study of yogic texts.

Page 8 www.yogaclub.us

- o **Fruit**: Whatever you focus on you become.
- **Ishvar-Pranidhana** Surrender / Devotion to the Divine
 - o To accept God's will in whatever you experience, to lay all your actions at the feet of
 - o **Cultivate**: Faith, dedication, sincerity & patience to transcend the ego and letting go.
 - o **Fruit**: State of tranquility and union.

3. Asana: Yoga postures to balance the energy in your body

- Steady and comfortable (with ease) should be the posture (YS 1:46)
- By loosening effort and meditation on steadiness/infinite, the asana is mastered (YS 1:47)
- Result of mastering asana: the pairs of opposites cease to exist (YS 1:48)
- Obstacles to knowing oneself is manifested in the body: disease, sluggishness and dullness. Our body is the crystallized history of our past thoughts. To practice forcefully will only superimpose a new layer of subconscious imprints based on suffering and pain. It will also increase identification with the body. Identifying with anything impermanent is called ignorance - avidya.
- Asana: some students experience a lot of anger in forward bending due to past being stored in our hamstrings. If we consciously let go of the anger, the emotion will disappear. Some students feel like crying after intense backbending, emotional pain is stored in the chest, where it functions like armor hardening around the heart, this armor may be dissolved during backbending. if we let go of this armor, a feeling of tremendous relief will result, sometimes accompanied by crying. Extreme stiffness: mental rigidity; extreme flexibility: inability to take a position in life and set boundaries.
- **4. Pranayama**: Exercises to control or enhance Prana for increased vitality
 - Breath control and breathing exercises
 - Ashtanga voga practice: Ujjavi breath. Practice and we become able to breathe in all parts of the body, which is equivalent to spreading prana throughout.
- **5. Pratyahara**: Managing control over senses, sense withdrawal,
 - Exercises to cultivate introspection. if one becomes preoccupied with with sense objects, the mind is fueled, which will lead to delusion and suffering.
 - If the fuel of the senses is withheld, then the mind becomes re-absorbed into its source, the heart- hrvd.
 - Ashtanga yoga practice: DRISTI sense withdrawal during ashtanga practice. Sense of hearing is withdrawn by listening to ujjayi
- **6. Dharana**: Exercises that focus and still the mind in one direction, concentration.
 - Mental sharpness, control and focus
 - One pointedness
 - Ashtanga Yoga Practice Bandhas: externally it's the practice of mula, uddiyana & jalandhara (pelvic, lower abdomen, chin locks), internally it's practicing and bonding together of movement, breath and awareness. To do this, we have to let go of the beta

brain wave pattern and instead shift to alpha pattern, which enables multiple focus and leads to simultaneous awareness of everything, or being in this moment, which is meditation.

- BETA WAVES 14Hz to 20Hz. Beta waves are associated with normal consciousness. They are present when you are focused on activities in the outside world.
- ALPHA WAVES 8Hz to 13Hz. Alpha waves are likened to a light meditation. They are prevalent when you daydream. They will become stronger when your eyes are closed
- THETA WAVES 4Hz to 7Hz. Theta waves occur during heightened states of creativity and are found with a deep meditative state.
- DELTA WAVES .5Hz to 3Hz. Delta waves are found in a deep sleep state or unconsciousness. Also, Delta waves are common in very deep meditation.
- **7. Dhyana**: Exercises that give the experience of absorption or dissolution, meditation.
 - Meditation, awareness, heightened consciousness
 - Mind becomes one with and connected to its focus
 - In vinyasa it starts when, rather than doing the practice, we are being done or moved. At this point we realize that, since we can watch the body, we are not the body but a deeper - lying witnessing entity. Vinyasa is a constant coming into and out of postures, the constant change of form, which we never hold on to. It is itself a meditation on impermanence.
- **8. Samadhi:** objective and objectless. Objective: when the mind is clear enough that it doesn't modify sensory input at all. To experience this, we have to de-condition ourselves to the extent that we let go of all limiting and negative programs of the past. Then, all that can be known about an object is known. Objectless Samadhi: highest form of yoga. When thought waves are suspended, which leads to knowing of that which was always there: consciousness and divine self.
 - Samadhi: To merge with the infinite through deep meditation
 - "Sama" same "dhi" vision
 - Neutral, unclouded vision
 - No separation
 - Spiritual Awakening

Only through practice will we realize the truth of what our guru, Sri K. Pattabhi Jois, often said "Everything is God."

Yama, Niyama, Asana, Pranayama, Pratyhara, Dharana, Dhyana, Samadhi

Pratyhara ~ Pratyhara translates as "to withdraw oneself from that which nourishes the senses". This is the limb of yoga wherein the senses are brought under control and the practitionerundergoes deep selfexamination. Desikachar says, "What is meant by pratyhara is that I create a situation in which my mind is so absorbed in something that the senses no longer respond to other objects." It is not the use of willpower to make a decision. Pratyhara can be a means for controlling physical discomfort by directing the attention elsewhere, like to the breath or to an intention or a mantra.

Dharana ~ Dharana means "to hold". This is the limb of yoga that is born from pratyhara. Once the body is controlled through asana, the breath controlled through pranayama, the senses controlled through pratyhara, then dharana (complete absorption) can be achieved. Dharana means to hold one's focus on

just one object and be absorbed in the focus on that object. Single-pointed focus on the Divine, the Creator, brings union with God. Dharana is just one step away from meditation.

Dhyana ~ Dhyana is meditation. Dharana is the contact with an object, created within the mind, and Dhyana is the connection and communion created with that object. "As water takes the shape of its container, the mind when it contemplates an object is transformed into the shape of that object." When one focuses upon God, then one's mind becomes like God - illuminated, all loving, and all compassionate. One thereby becomes a light unto himself and to all others. The signs of progress in this limb are physical lightness, inner steadiness, a beautiful voice, a balanced, tranquil mind, and the very essence of humility. This practitioner dedicates all actions to God and takes refuge in God and guru.

Samadhi ~ Samadhi means "to bring together, to merge". The final limb - the end of the yogic path total bliss. In samadhi, all distinction of "I", one's personal identity (name, profession, family, etc) disappears as one becomes completely at one with the object of meditation.

Samyama ~ "Sam" means "together" and "yama" means "discipline". When dharana, dhyana and samadhi are all concentrated on one object, then samyama occurs. It is said that samyama releases supernatural powers, but that is just a side effect of the practice. It should never be the goal. The goal of samyama is to concentrate on one object and to know everything about it....to become one with it.

The Legend of Patanjali from Hindu Mythology

"Lord Shiva once gave a discourse on yoga to his consort, Uma. Because it was highly secret, a remote jungle location was chosen for the occasion. Shiva had just finished his discourse when he heard a noise in the shrubs. On investigation he found the thousand-headed serpent of inifinity, Ananta, trying to get away. Shiva apprehended Ananta and told him that, as punishment for secretly listening, he was sentenced to go to the humans and impart to them his new knowledge.

Setting out immediately on his new task, Ananta approached a village. As soon as they saw the thousandheaded serpent, some villagers ran away in horror while others started hurling stones at him. When Ananta went back to Lord Shiva and told him what had happened, Shiva explained that humans would be frightened by the appearance of a thousand-headed serpent, and suggested he take on human form. Following this advice, and having taken the name Patanjali, Ananta was readily accepted by humans. Because he is seen as a manifestion of the serpent of infinity, Patanjali is traditionally depicted as being half-human, half-snake.



Ananta himself is seen as the perfect yogi. One of his jobs is to provide a bed for Lord Vishnu. Vishnu can be incredibly heavy at times, so the bed needs to be very strong. At the same time, a very soft bed needs to be provided for the Lord. For the dual task, Ananta was very well-suited, his coils being soft and strong simultaneously." ~Excerpt from Ashtanga Yoga Practice and Philosophy by Gregor Miehl page 134



Ananta exemplifies Yoga Sutra II.46: Sthira sukham asanam (the posture must be firm and soft)

Traditional Ashtanga Mantras

A Mantra (Devanāgarī ਸਰਤ), which originated in the Vedic tradition of India, is a sound, syllable, word, or group of words that are considered capable of "creating transformation" (spiritual transformation). Their use and type varies according to the school and philosophy associated with the mantra.

Ashtanga Commencing Mantra

Om Saha nau vavatu Saha nau bhunaktu Saha veeryam kara vavahai Tejasvina vadhetam astu ma vidvisha -vahai-ii Om Shanti Shanti Shantihi

English Translation:

May we be protected May we be nourished May we work together uniting our strength May our wisdom be luminous May our relationship be always harmonious May there be peace peace perfect peace

Ashtanga Closing Mantra

OM

SWASTHI PRAJABYJHAM PARIPALAYANTAM JNAYENA MARGENA MAHIM MAHIMSHAM GO BRAHMANEBHYAH SHUBHAMASTU NITYAM LOKHA SAMASTA SUKHINO BHAVANTU SARVE JANA SUKHINO BHAVANTU SAMASTA SANMANGALINI SANTU MOKSHAKARYANA SAMVRIDI RASTU VISHVA SHANTI RASTU OM Shanti Shanti Shaniti-hi

English Translation:

Page 12 www.yogaclub.us

Om

May prosperity be glorified May administrators rule the world with law and justice May all things sacred be protected May all in the world be happy and free In all births may there be happiness May auspiciousness be everywhere Let blessed liberation increase for all Let there be peace everywhere

Om

Ashtanga Yoga Mantra

OM

VANDE GURUNAM CHARANARAVINDE SANDARSITA SVATMASUKHAVA BODHE NIHSHREYASE JANGALIKAYAMANE SAMSARA HALAHALA MOHASHANTYAI ABAHU PURUSHAKARAM SHANKHACHAKRASI DHARINAM SAHASRA SHIRASAM SHVETAM PRANAMAMI PATANJALIM OM

English Translation:

Om

I bow to the lotus feet of the guru Who awakens insight into the happiness of pure being Who is the refuge, the jungle physician Who eliminates the delusion caused by The poisonous herb of samsara (conditioned existence) I prostrate before the sage Patanjali Who has thousands of radiant white heads (in his form as the divine serpent, Ananda) And who has, as far as his arms, assumed the form of a man

Holding a conch shell (divine sound), a wheel (circle of light representing infinite time) and sword (discrimination)

Om

Arati Guru Mantra

Om

Guru Brahma Guru Vishnu Guru Devo Maheswarah

Guru Sakshat

Param Brahma Tasmai Shri Gurave Namaha

English Translation:

Om

Teacher who is the Creator (God, parents) Teacher who is the preserver (present experiences, daily life) Teacher who brings transformation (difficulties, suffering) The teacher nearby (outer teacher who helps you discover the inner Self) Teacher beyond all form (God) I surrender all my efforts to my teacher

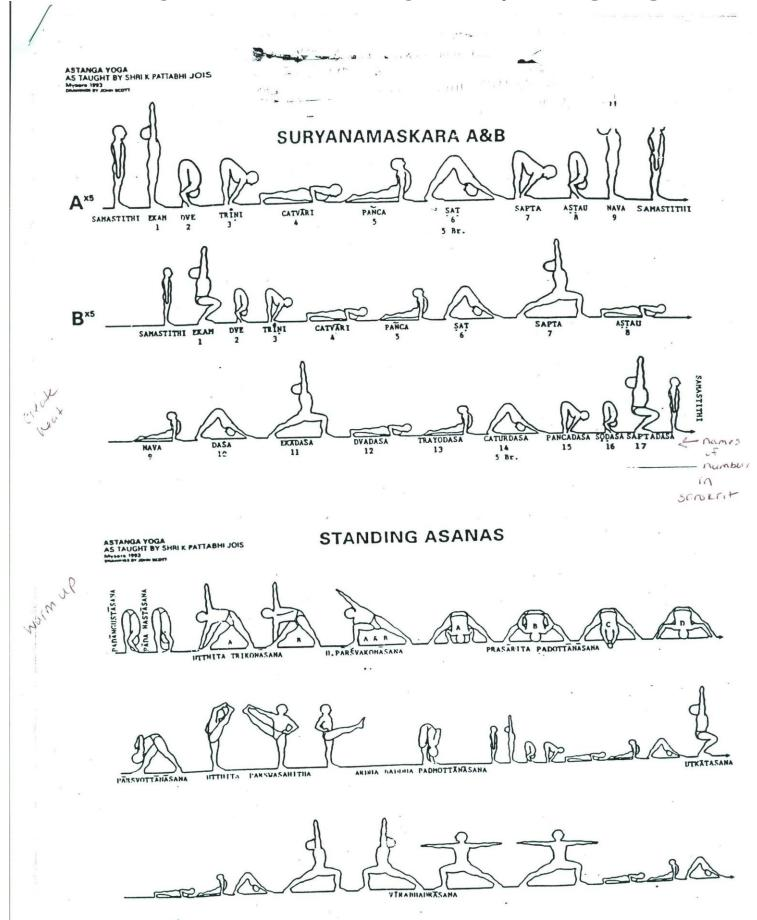
Also translated as:

The guru creates The guru preserves The Guru dissolves the universe. The Guru, in fact, is the Absolute. Salutations to the Satguru.

This chant is believed to be an invocation to the teacher within ourselves to notice and recognize all the people and situations (positive and negative) that give us opportunities for growth and Self-realization. Everything you need to become a better person is already present in your daily life and within yourself. You simply have to wake up to you who really are - a divine instrument of God.

Documented Acceleration of Asana Throughout History

- Hatha Yoga Pradipika (15th Century) 20-25 asanas for kundalini awakening
- Gheranda Samhita (later in 15th Century) -74 asanas
- Shiva Samhita (17th Century) 108 asanas
- Krishnamacharya (early 20th Century) Brings concept of vinyasas (moving with breath) and bandhas (in asana) from the Himalayas where he studied under his Guru, Sri Mahana Brahmacharya. Krishnamacharya is considered the founder of the Vinyasa Method. Most yoga practiced in the United States has evolved from Krishnamacharya. Krishnamacharya's teachings gave rise to the Ashtanga Vinyasa Method, the Iyengar Method, and the Indra Devi Style (Guru to Baron Baptiste's Parents). Pattabhi Jois became the holder of the Ashtanga Vinyasa Lineage (Guru to Sharon Gannon/David Life of Jivamukti)...now held by Sharath Rangaswamy.
- Light on Yoga by Iyengar (1966) Over 591 asanas. The Iyengar Method has given rise to other modern practices such as Anusara Yoga. John Friend took the alignment principles of Iyengar and created the "Universal Principals of Alignment"TM and melded these with Tantric Philosophy in the creation of Anusara® Yoga.
- Asana Poster by Dharma Mittra (1984) 908 asanas done in devotion to his Guru, Sri Swami Kailashananda Maharaj. Dharma Mittra's style of yoga is based on Hatha Yoga and the Shiva Namaskara Series developed by Dharma Mittra.



Advanced Series A

Viśvamrtasana

Vasisthasana

Kasyapasana

Cakorasana

Bhairavasana

Skandāsana

Durvasāsana

Urdhva Kukkutāsana A, B & C

Galavasana

Ekapada Bakasana A & B

Koundinyasana A & B

Astavakrāsana A & B

Purna Matsyendrasana

Viranchyasana A & B

Dvipāda Viparita Daņdāsana

Ekapada Viparita Dandasana

Supta Trivikramasana

Hanumanasana

Dikasana

Utthita Trivikramasana

Natarajasana

Rajakapotasana

Ekapada Rajakapotasana

Advanced Series B

Mulabandhasana

Nahusasana

Vrschikasana

Sayanāsana

Buddhasana A & B

Kapilāsana

Akarna Dhanurāsana

Padangustha Dhanurasana

Marichyāsana E,F,G & H

Tadasana

Samanasana

Parsva Bakasana

Punga Kukkutasana

Eka Pada Dhanurasana

Eka Pada Kapotasana

Paryankasana A & B

Parivrttāsana A & B

Yogadandasana

Yonidandasana

Bhuja Dandasana

Parśva Dandasana

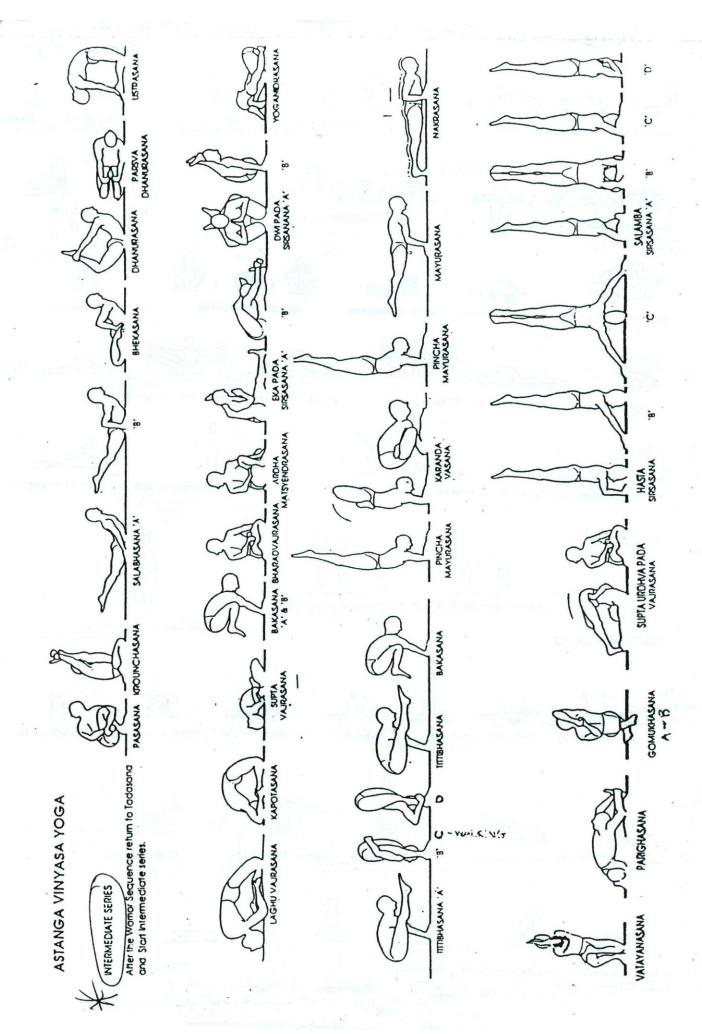
Urdhva Dandasana

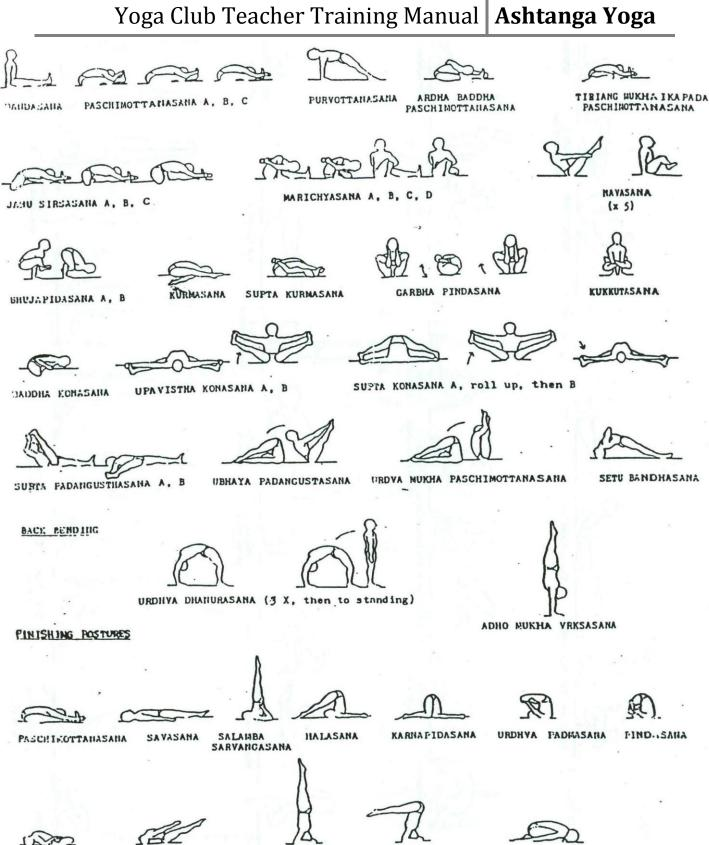
Adho Dandasana

Samakonāsana

Omkarāsana

CHATWARI W STRAIGHT TACK FOR 2° SERIES





YOUR MUDRICANA BADDIN PADUAGANA

MATSYASAHA

UTTALIA PADASAHA

SIRSASANA

URDHYA DANDASANA

DARTILATANA

PADMASAHA

SAVASANA